

DEVON INVESTMENT FUNDS ERLY FUND UPDATE

Fund update for the guarter ended 31 December 2018

This Fund update was first made publicly available on 31 January 2019

DEVON AUSTRALIAN **FUND**

What is the purpose of this update?

This document provides key information about the Devon Australian Fund ("Australian Fund"). It tells you how the Fund has performed and what fees it charged, and will help you to compare it with other funds. Devon Funds Management Limited prepared this statement in accordance with the Financial Markets Conduct Act 2013. This information is not audited and may be updated.

Description of this Fund

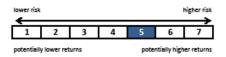
The Australian Fund is a select portfolio of approximately 25-35 companies which are primarily Australian listed companies. The Australian market offers exposure to a number of sectors that are not available in New Zealand. The Australian Fund is actively managed, which means the holdings and investment returns may differ considerably from its benchmark. While the Fund tends to be fully invested in shares, it may hold some cash or cash equivalent securities.

For the guarter ended at 31-Dec-2018

Total value of the fund	\$11,822,754
Date the fund started	20 Aug 2010

What are the Risks of Investing?

The risk indicator for the Devon Australian Fund is below:



The risk indicator is rated from 1 (low) to 7 (high). The rating reflects how much the value of the Fund's assets goes up and down. A higher risk generally means higher potential returns over time, but more ups and downs along the way. This risk indicator is not a guarantee of a fund's future performance. The risk indicator is based on the returns data for 31 December 2018. While risk indicators are usually relatively stable, they do shift from time to time. The risk indicator will continue to be updated in future fund updates.

To help you clarify your own attitude to risk, you can seek financial advice or work out your risk profile at:

www.sorted.org.nz/tools/investor-kickstarter

NB: Even the lowest category does not mean a risk-free investment, and there are other risks that are not captured by this rating.

See the Devon Product Disclosure Statement (PDS) for more information about the risks associated with investing in this Fund.

Level 10, Rabobank Tower, 2 Commerce Street, Auckland 1010 PO Box 105609, Auckland 1143, New Zealand Phone: 0800 944 049 | +64 9 925 3990 | Fax: +64 9 307 7088

Client Services: admin@devonfunds.co.nz Website: DevonFunds.co.nz

Devon Funds Management Limited, its directors, employees and agents believe that the information herein is correct at the time of compilation; however they do not warrant the accuracy of that information. Save for any statutory liability which cannot be excluded, Devon Funds Management Limited further disclaims all responsibility or liability for any loss or damage which may be suffered by any person relying upon such information or any opinions, conclusions or recommendations herein whether that loss or damage is caused by any fault or negligence on the part of Devon Funds Management Limited, or otherwise. This disclaimer extends to any entity which may distribute this publication and in which Devon Funds Management Limited or its related companies have an interest. We do not disclaim liability under the Fair Trading Act 1986, nor the Consumer Guarantees Act 1993, to the extent these Acts apply. This document is issued by Devon Funds Management Limited, a related company of units will need to toe compate the application form attached to the current Product Disclosure Statement for the Funds. Devon Funds Management Limited, a related company of Investment Services Group Limited, manages the Funds and will receive management temperator for a set to ut in the Product Disclosure Statement. This document contains general securities advice only. In preparing this document, Devon Funds Management Limited or thus the management Limited or the application form attached to the current Product Disclosure Statement. This document, contains on thus downer, Devon Funds Management Limited or the particular product bisclosures Statement. This document contains general securities advice only. In preparing this document, Devon Funds Management Limited or during in the product Disclosures Access apply and particular product during a material product on the product bisclosures advice on particular product during a material product on the product bisclosures advice on product during a material product during a material product dur did not take into account the investment objectives, financial situation and particular needs ('financial circumstances') of any particular person. Accordingly, before acting on any advice contained in this document, you should assess whether the advice is appropriate in light of your own financial circumstances or contact your financial adviser. No part of this document may be reproduced without the permission of Investment Services Group.

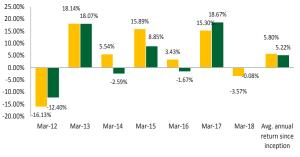
How has the Fund performed?¹

Devon Australian Fund	Avg. over past 5 Years	Past Year	
Annual Fund Return (after deduction for fund fees and tax)	5.33%	-9.65%	
Annual Fund Return (after deduction for fund fees but before tax)	6.10%	-9.12%	
Market index* annual return (reflects no deduction for charges and tax)	4.91%	-7.25%	

* The S&P/ASX200 Gross index in NZD. For details on the calculation of the Market Index Return please refer to www.companiesoffice.govt.nz/ <u>disclose</u>

¹ Please refer to Further Information on the bottom of page 2. Additional information about the market index is available on the offer register.

How has the Fund performed in the past? Annual Return Graph²



Devon Australian Fund Fund Market Index

This shows the return after fund charges and tax for each year ending 31 March since the Fund started. The last bar shows the average annual return since the Fund started, up to 31 December 2018. Important: This does not tell you how the Fund will perform in the future. Returns in this update are after tax at the highest prescribed investor rate (PIR) of tax for an individual New Zealand resident. Your tax may be lower.



What fees are investors charged?³

Investors in the Australian Fund are charged Fund charges. In the year to 31 March 2018 these were:

Devon Australian Fund	% of Net Asset Value
Total Fund Charges These are comprised of the below management, administration and performance charges:	1.45%
Manager's basic fee:	1.00%
Other management and administration charges:	0.25%
Performance fees (if applicable):	0.20%

Investors are not charged individual action fees for specific actions or decisions at this time (for example, withdrawing, switching, buy/sell spread or entry/exit fees). See the <u>Product Disclosure</u> <u>Statement</u> for more information about those fees and the basis on

which performance fees are charged

Example of how this applies to an investor

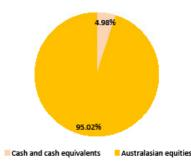
Small differences in fees and charges can have a big impact on your investment over the long term.

Chris had \$10,000 in the Devon Australian Fund at the start of the year and did not make any further contributions. At the end of the year, Chris received a return after fund charges were deducted of -\$912 (that is -9.12% of his initial \$10,000). Chris does not pay any other charges. This gives Chris a total return after tax of -\$965 for the year.

What does the Fund invest in?

Actual investment mix:

This shows the types of assets that the Fund is invested in as at 31 December 2018.



Target investment mix:

This shows the mix of assets that the fund aims to invest in.

Australasian equities	80-100%
Cash and cash equivalents	0-20%
New Zealand fixed interest	0%
Other	0%

The Manager has the ability to hedge the portfolio but the foreign currency exposure is not currently hedged.

Asset name			% of fund ne	t assets Type	ets Type Cou		Credit rating
Commonwealth Bank		10.25%	6 Australasian ec	Australasian equities AU			
BHP Billiton		8.76%	Australasian ec	uities AU			
CSL Limited		6.15%	Australasian ec	uities AU			
National Australian Bank		6.15%	Australasian ec	uities AU			
Brambles		5.57%	Australasian ec	uities AU			
Cash and cash eq	uivalents	4.98% Cash and cash equivalents		equivalents NZ			
Woodside Petrole	eum		4.48%	% Australasian equities			
Suncorp Group Limited		4.36%	Australasian ec	uities AU			
Aristocrat Leisure		4.28%	Australasian ec	uities AU			
Vista Group Holdings Ltd		4.00%	Australasian ec	uities NZ			
Total value of top 10 assets		58.98%	58.98%				
Key personr	nel						
Name	Current position	Years	Months	Previous position	Previous Employer	Years	Months
Tama Willis	Primary Portfolio Manager	6	6	Investment Analyst	GIC Asset Management	2	0
Nick Dravitzki	Secondary Portfolio Manager	6	7	Investment analyst	NZ Funds	2	0
Mark Brown	Chief Investment Officer	1	0	Head of Equities	ANZ	6	0
Chris Gaskin	Portfolio Manager	8	9	Portfolio Manager	Brook Asset Manageme	nt 4	2
Slade Robertson	Managing Director	1	11	Portfolio Manager	Devon	6	10

Further information

40.

You can also obtain this information, the <u>PDS</u> for the Devon Investment Funds and some additional information from the offer register at www.business.govt. nz/disclose.

Notes: (1) After tax performance assumes an investor is taxed at the highest Prescribed Investor Rate of 28%. (2) Fund returns are after deduction of fees. (3) Fund fees are charged as a percentage of an investor's interest in the Fund. (4) For more information on performance fees, please refer to the PDS found at www.devonfunds.co.nz or www.companiesoffice.govt.nz/disclose



Level 10, Rabobank Tower, 2 Commerce Street, Auckland 1010 PO Box 105609, Auckland 1143, New Zealand Phone: 0800 944 049 | +64 9 925 3990 | Fax: +64 9 307 7088 Client Services: admin@devonfunds.co.nz Website: DevonFunds.co.nz

Devon Funds Management Limited does not guarantee nor warrenty nor make a representation as to the correctness or completeness nor accepts liability for loss or damages as a result of any reliance on the information presented